Liquid ring compressors

KPH 95652



Compression pressures: 6 to 12 bar(g) Suction volume flow: 2960 to 3600 m³/h 78 to 174 psig 1742 to 2119 cfm

DESIGN TYPE

SIHI liquid ring compressors are displacement compressors of simple and robust construction having following special characteristics:

- pumping of nearly all gases and vapours
- non-polluting due to a nearly isothermal compression
- oil-free, as no lubrication in the working chamber
- additional liquid can be handled with the gas flow
- easy maintenance and reliable operation
- low noise and nearly free from vibration
- wide choice of material, therefore applicable nearly anywhere
- incorporated central drain
- no metallic contact of the rotating parts
- full API 681 compliant

The SIHI liquid ring compressors KPH 95652 are three stage compressors, with two single acting stages and one double acting stage using two impellers.



APPLICATION

Every application where pumping gas has to be compressed carefully to an over pressure of 12 bar(g) / 174 psig and only a small increase in temperature is admissible. Fields of application are e.g.

- recovery of solvent or vinyl chloride vapour
- flare gas
- water treatment

NOTE

During the operation the compressor must continuously be supplied with service liquid, normally water, in order to eliminate the heat resulting from the gas compression and to replenish the liquid ring, because part of the liquid is leaving the pump together with the gas. This liquid can be separated from the gas in a pressure liquid separator. It is possible to reuse the service liquid. The direction of rotation is clockwise when locking from the drive on the pump.

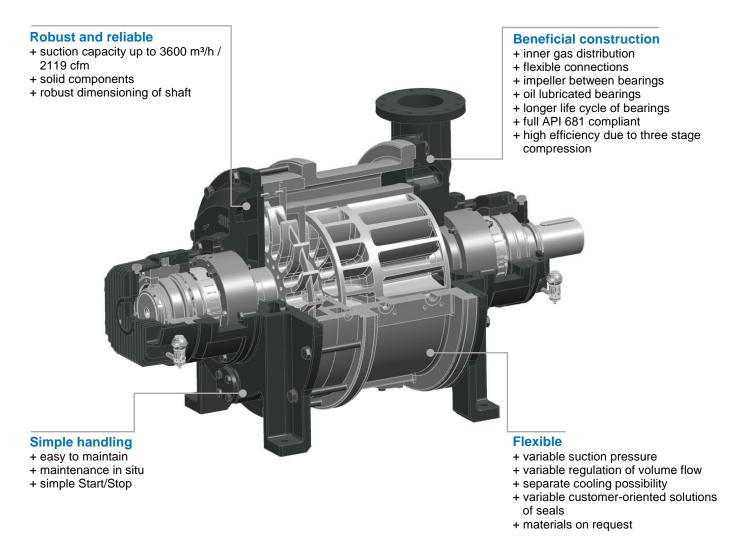
GENERAL TECHNICHAL DATA

Pump type		Unit (SI)	KPH 95652	Unit (US)	KPH 95652
Speed	50 Hz 60 Hz	rpm	985 880 1180	rpm	985 880 1180
Max. compression over pressure		bar(g)	12	psig	174
Hydraulic test (over pressure)		bar(g)	22.5	psig	326
Moment of inertial of the rotating pump parts and of the water filling		kg · m²	30.7	lb · ft²	728
Max. sound pressure level of measuring area		dB (A)	84	dB (A)	84
Max. gas temperature		°C	100	°F	212
Service liquid (depending on application) max. admissible temperature volume up to shaft level		°C liter	80 147	°F gal	183 38.8

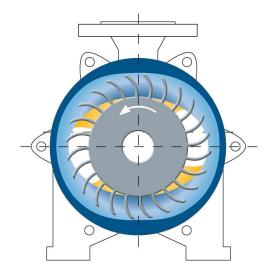
The combination of several limiting values is not admissible.

133.72165.52.01 E 11/2020

Benefits of KPH 95652



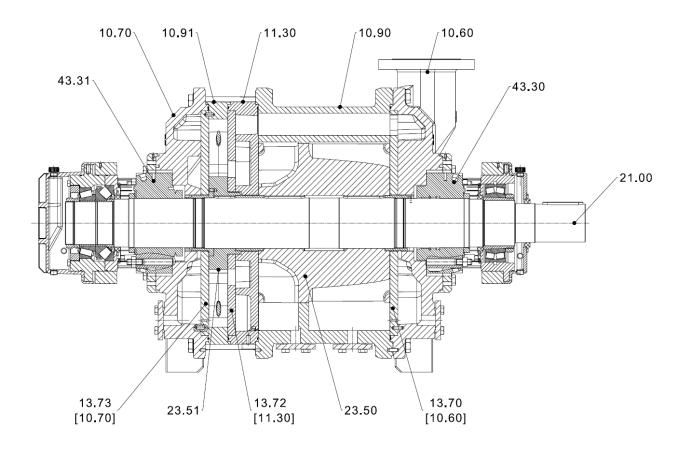
Combined acting design



For realization of high compression pressures at large volumetric flow rates the liquid ring compressors are developed with a combination of single and double acting design. The machines are working almost with an isothermal three-stage compression.

In the double-acting design the impeller is arranged concentrically in the casing. The particular shape of the casing allows the liquid ring to flow into and out of the impeller cells twice during each rotation of the impeller. This means that gases will go at once through the compressor stage.

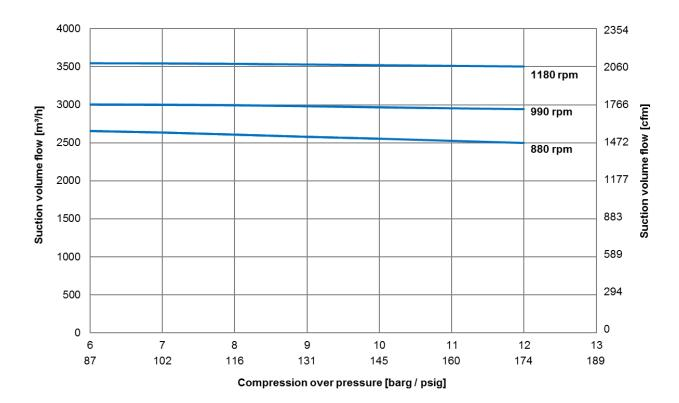
Sectional Drawing of KPH 95652

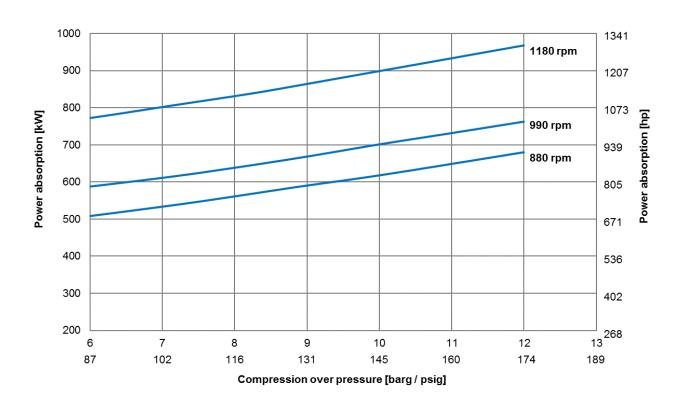


Material Design of KPH 95652

Item.	COMPONENTS	STANDARD MATERIAL DESIGN 4B	
10.60/10.70	Casing	ASTM A351 CF3M	
10.90/10.91	Central body	ASTM A351 CF3M	
11.30	Intermediate	ASTM A351 CF3M	
13.70/13.72/13.73	Guide disc	ASTM A240 316L	
21.00	Shaft	17-4 PH H1150M (1.4542)	
23.50	Vane wheel impeller	ASTM A890 GRADE 4A	
23.51	Vane wheel impeller	ASTM A351 CF3M	
43.30/43.31	Mechanical seal	Flowserve HSH/HSH	

NOTE: Customizing of all materials and seals on request.





The values are valid under the following conditions:

Medium: - dry air: 20°C / 68 °F
 Service liquid: - water: 20°C / 68 °F

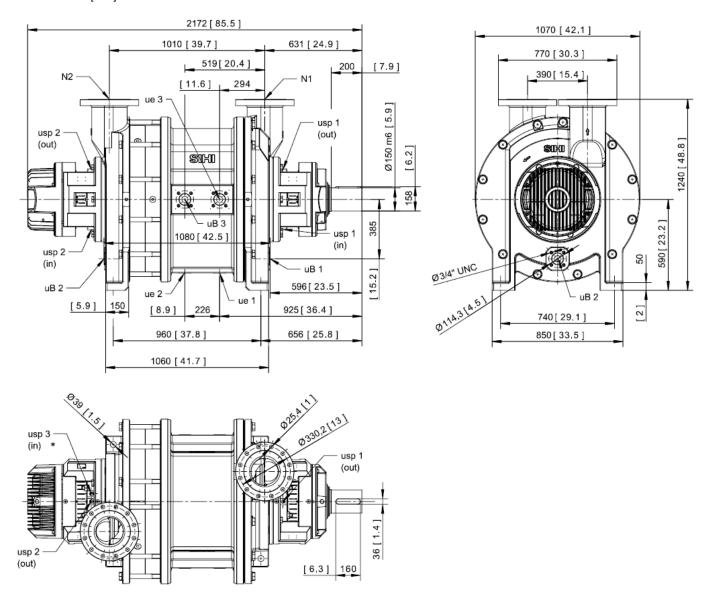
Suction pressure: 1013 mbar / 760 torr (atmospheric pressure)

Tolerance of the curve values is 10%.

The data indicated change with deviating service conditions, such as deviating physical data of the gas to be handled or of the service liquid (vapour pressure, temperature, density, viscosity) when handling entrained liquid, at a suction pressure deviating from atmospheric pressure handling gas vapour mixtures.

Dimension Table of KPH 95652

Dimension mm [inch]



POS	DESIGNATION	SIZE	STANDARD	
usp 1 - 3	Connection for flushing liquid mechanical seal	3⁄4" NPT	ANSI B 1.20.1	
ue 1 / 2	Connection for drainage	1 1/2"	ASME B16.5 Class 300 RF	
ue 3 / 4	Connection for center line drainage	1 1/2"	ASME B16.5 Class 300 RF	
uB 1 - 4	Connection for service liquid	1 1/2"	ASME B16.5 Class 300 RF	
N2	Gas outlet	200 mm / 8"	ASME B16.5 Class 300 RF	
N1	Gas inlet	200 mm / 8"	ASME B16.5 Class 300 RF	

Weight: 4280 kg / 9436 lbs

Any changes in the technical development are reserved.

Flowserve SIHI Germany GmbH Lindenstraße 170, D-25524 Itzehoe, Germany Telephone +49 (0) 48 21 / 7 71 - 01 Fax + 49 (0) 48 21 / 7 71 - 274 www.flowserve.com